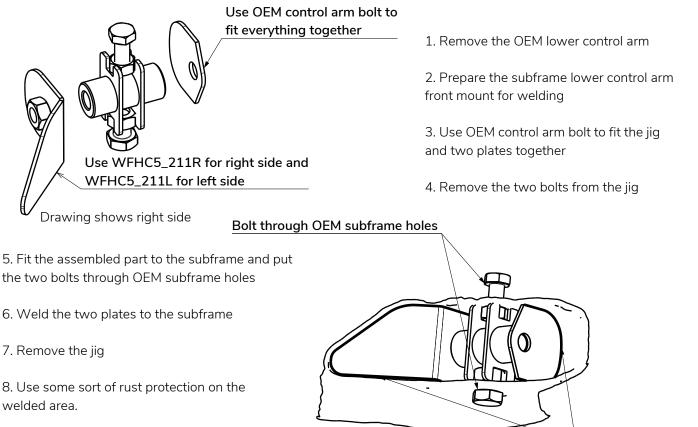


A_M_HC5

Honda Civic EP3 Rally Front Lower Control Arm Kit

Front lower control arm subframe modification



9. Install the lower control arm

Left and right side installation is the same

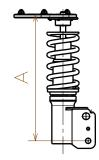
IMPORTANT!

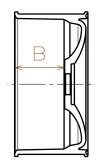
If the kit is installed check the clearance between car body, supension components and the wheel with tire in all extent of the suspension travel. For that the spring needs to be removed. If there is clearance issues then change your wheel alligment or limit the suspension travel.

Specs

Camber: no change with OEM Caster: no change with OEM Front track: same as the OEM Strut lenght (A) max: 600 mm min: 300 mm

Strut length max and min length may not be achieved with some lower control arm ball joints or outer tie rods Wheel backspace (B): same as the OEM







If you still have some trouble installing the kit, contact us at sales@wisefab.com, or call us +372 5562 5669

Drawing shows right side

Weld in place